Periodica Polytechnica Chemical Engineering, 63(1), pp. 138-146, 2019

# Platform Molecule Removal from Aqueous Mixture with Organophilic Pervaporation: Experiments and Modelling

Enikő Haáz¹, Nóra Valentinyi¹, Ariella Janka Tarjáni¹, Dániel Fózer¹, Anita André¹, Selim Asmaa Khaled Mohamed¹, Fuad Rahimli¹, Tibor Nagy¹, Péter Mizsey¹,², Csaba Deák², András József Tóth¹\*

- <sup>1</sup> Environmental and Process Engineering Research Group, Department of Chemical and Environmental Process Engineering, Faculty of Chemical Technology and Biotechnology Budapest University of Technology and Economics, H-1111 Budapest, Műegyetem rkp. 3., Hungary
- <sup>2</sup> University of Miskolc, H-3513 Miskolc, Egyetemváros, Hungary
- \* Corresponding author, email: ajtoth@envproceng.eu

Received: 04 March 2018, Accepted: 18 April 2018, Published online: 04 May 2018

#### **Abstract**

The work is motivated by a separation problem, which is ethanol removal from aqueous mixtures with membranes. Ethanol can be considered as promising biomass based platform molecule. The platform molecule includes several building-block chemicals grouped together, resulting in a range of downstream chemical products. To solve the target, organophilic pervaporation system is investigated using benchmarked Sulzer PERVAP™ 4060 membranes. Separation factors, total permeation fluxes, permeances and selectivities are experimentally determined. The target of this work is to parameter estimation for semi-empirical pervaporation model. The measured data are evaluated with improved pervaporation model by Valentinyi et al. [1]. Three different polymeric flat sheet membranes are investigated, PERVAP™ 4060, PERVAP™ 1060 and CELFA-CMG-OG010. It is found that the model can be applied also for each organophilic separation case.

### Keywords

organophilic pervaporation, ethanol removal, platform molecule, mathematical modelling, parameter estimation

### 1 Introduction

As the era of fossil oil nears its end and environmental pertains describing to the extraction of non-sustainable fossil feedstocks use pressure to the petrol sector, new sustainable feedstocks for chemicals and materials will be appropriate. The conventional chemical industry relies mainly on a small set of base chemical building blocks that are fabricated globally on a mighty quantity [2-5].

Farmer and Mascal [2] have defined these resources as platform molecules with the followings: "A bio-based (or bio-derived) platform molecule is a chemical compound whose constituent elements originate wholly from biomass (material of biological origin, excluding fossil carbon sources), and that can be utilized as a building block for the production of other chemicals". Ethanol (EtOH) is mentioned as platform molecule, it is determined the constituent of this biomass molecule is derived from sugars [2]. Fig. 1 shows more ethanol-based organic molecules [6].

Bozel and Petersen [7] have classified ethanol into the group of revisited platform molecules [8]. They have also summarized the main criteria for the inclusion and resulting technology needs of top 10 platform molecules. In the case of ethanol the most important recommendations are the optimization of fermentation organisms, development of biochemical production of alcohols from biomass and alcohol-water separations techniques [7].

This research focuses on the third recommendation, which is the alcohol removal from water mixtures. Pervaporation (PV) is selected for investigation of ethanol from aqueous mixtures. Pervaporation has more green specialties against to other traditional processes, such as distillation [9, 10]. There are simply actualization, energy-saving and no-pollution effects, furthermore no need for extra material to add for the separation [11]. Pervaporation method applied for organic-organic

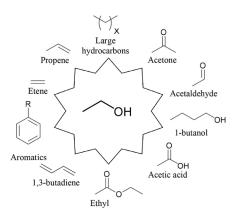


Fig. 1 Ethanol as a platform molecule [6]

separations, removal of low concentration organic from its aqueous mixtures and dehydration of organics [12].

The separated liquid mixture is vaporized at vacuum on the permeate side of dense membranes and the transport process can be described as sorption and diffusion phenomena. Depending on the affinity of permeating component, this method can be specified into main areas: hydrophilic PV and organophilic PV. Removal of organic, for our cases ethanol, organophilic membranes are applied. PV can be described by certain equations. The partial flux is calculated applying the following formula [13]:

$$J_i = P_i / (\Delta t \cdot A) \tag{1}$$

where  $P_i$  is the partial weight of component i in the permeate product,  $\Delta t$  is the time of duration of separation process and A is the effective membrane area.

Separation factor is determined by Eq. (2) [13]:

$$\alpha = \left(y_i \left(1 - x_i\right)\right) / \left(x_i \left(1 - y_i\right)\right) \tag{2}$$

where  $\alpha$  is separation factor (dimensionless),  $x_i$  is weight fraction of water in feed and  $y_i$  is weight fraction of water of permeate. Pervaporation Separation Index (PSI) is specified [13]:

$$PSI = J \cdot (\alpha - 1) \tag{3}$$

The efficiency of pervaporation membranes can be determined by the permeance as partial flux normalized for driving force the pressure difference-normalized flux [13-15]:

$$P_i/\delta = J_i/((\gamma_{i0} \cdot x_{i0} \cdot p_{i0}) - (y_i \cdot p_3))$$

$$\tag{4}$$

The membrane selectivity  $\beta$  is calculated as the ratio of permeances [13-15]:

$$\beta = (P_i/\delta)/(P_i/\delta) \tag{5}$$

The ethanol removal is the actual task. As for the literature survey some papers were published in the separation of ethanol-water mixture by organophilic pervaporation. Table 1 summarizes a comparison of experimental data for the organophilic pervaporation of the ethanol-water mixture with polydimethylsiloxane (PDMS) membranes. The most widespread benchmarked material of organophilic PV is PDMS and the research focuses on the investment of this membranes.

The focus of this research is to represent the emerging method of organophilic PV and provide adequate understanding of the process for successful explanation of experimental data. The aim of this work is to investigate polymeric PV membranes and to fit parameters for semi-empirical transport model.

**Table 1** Comparison of experimental data with composite PDMS membranes with different supports and without fillers for organophilic pervaporation of ethanol-water mixture

M 1	$T \hspace{1cm} F_{\text{\tiny EtOH}}$		${ m J}_{ m total}$	α	PSI	D. C	
Membranes	[°C]	[m/m%]	$[kg/(m^2h)]$	[-]	$[kg/(m^2h)]$	Reference	
PDMS - PTFE s.	30	2	0.10	10.0	0.9	Zhang et al. [16]	
PDMS - CA s.	40	5	1.14	9.3	9.5	Luo et al. [17]	
PDMS - PA s.	45	4	1.85	8.5	13.9	Shi et al. [18]	
PDMS - CA s.	40	5	1.30	8.5	9.8	Li et al. [19]	
PDMS - PS s.	42	5	1.44	6.7	8.2	Zhang et al. [20]	
PDMS - PS s.	50	8	0.26	6.4	1.4	Guo et al. [21]	
PDMS - PS s.	45	4	1.60	5.0	6.4	Shi et al. [18]	
PDMS - PVDF s.	40	10	8.00	2.2	9.6	Chang et al. [22]	
PDMS - CA s.	50	0.3	2.80	3.0	5.6	Mohammadi et al. [23]	
PDMS	40	6	0.10	8.7	0.8	Naik et al. [24]	
PDMS	30	5	0.05	8.0	0.3	Slater et al. [25]	
PDMS graft copol.	48	6.6	0.03	6.6	0.2	Kashiwagi et al. [26]	
PDMS	50	5	0.08	4.2	0.3	Lazarova et al. [27]	

#### 2 Materials and methods

The laboratory apparatus is P-28 membrane unit from CM-Celfa Membrantechnik AG (see Fig. 2). The equipment has 28 cm<sup>2</sup> effective area (A). Cross-flow circulation is achieved at constant value of ~182 L/h and the size of the feed tank is 500 mL [13].

The isotherm conditions are adjusted with an ultrathermostat. The vacuum on the permeate side is maintained with VACUUMBRAND PC2003 VARIO vacuum pump and kept up at 2 Torr (3 mbar). The permeate is gathered in two traps connected in series and cooled with liquid nitrogen to hinder loss of the permeate [13]. The ethanol concentration of the feed (F), permeate (P) and retentate (R) are measured with Shimadzu GC2010Plus+AOC-20 autosampler gas chromatograph with a CP-SIL-5CB column connected to a flame ionization detector, EGB HS 600 head-space apparatus is used for sample preparation [13, 29].

Composite PDMS flat sheet membranes are used in organophilic laboratory experiments. The pervaporation measurements are carried out at six different feed concentrations and three temperatures with Sulzer PERVAP<sup>TM</sup> 4060, as follows: 1, 3, 5, 10, 15 and 20 weight percent (m/m%) ethanol in feed and 50, 60 and 70°C.

The procedure of Valentinyi et al. [1] is elected for modelling of pervaporation, which is a development of basic Rautenbach model [30]. The concentration dependencies of the transport coefficient  $\bar{D}_i$  and the temperature dependencies of the pervaporation mean the improvements [13, 31]. Eq. (6) shows the basic equation of the improvement PV model:

$$J_{i} = 1 / \left( 1 + \left\{ \left[ \overline{D}_{i} \cdot \exp(B \cdot x_{i1}) \right] / \left( p_{i0} \cdot \overline{\gamma}_{i} \right) \right\} \right)$$

$$\cdot \left[ \overline{D}_{i} \cdot \exp(B \cdot x_{i1}) \right] / \overline{\gamma}_{i} \left( \left( p_{i1} - p_{i3} \right) / p_{i0} \right)$$

$$(6)$$

The fundamental Rautenbach model (Model I) and the advanced one (Model II) are applied for modelling of organophilic pervaporation experiments.  $\bar{D}_i$  and activation energies  $E_i$  and in the case of improved model B parameters are estimated based on experimental data [13]. In Eq. (6) the exponential B parameter represents the concentration dependencies of the transport coefficients. Nonlinear estimation is applied by determining a regression custom loss function (Eq. (7)) in STATISTICA® program environment. The model verification can be taken with objective function (OF), which is minimized the difference of the measured and the modelled values.

$$OF = \sum_{i=1}^{n} \left( \left( J_{i,\overline{m}easured} - J_{i,\overline{m}od\,elled} \right) / J_{i,\overline{m}easured} \right)^{2}$$
 (7)

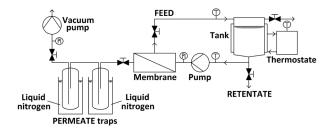


Fig. 2 Flowsheet of CM-Celfa P-28 Membrantechnik AG apparatus in PV mode [13, 28]

Further membranes are investigated for parameter estimation: Sulzer PERVAP<sup>TM</sup> 1060 and CELFA-CMG-OG010. The preliminary pervaporation experiments are carried out by Molina et al. [32] and conditions of measurements are described in detail in PhD Thesis of Molina [33].

#### 3 Results and discussion

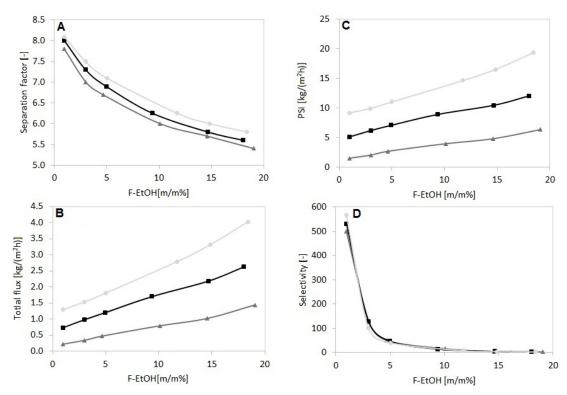
Fig. 3 presents the effect of feed concentration on the pervaporation achievement of the PERVAP<sup>TM</sup> 4060 organophilic membranes at different operating temperatures. It can be seen that increasing ethanol feed concentration and operating temperature increase the total fluxes. However, increasing the ethanol concentration decreases the separation factors. The maximal total flux of 4.03 kg/(m²h) can be reached at 70°C and at the feed ethanol concentration of 18.4 m/m%. Compared with other literature results (see Table 1), it can be seen PERVAP<sup>TM</sup> 4060 has the highest total flux value and PSI and it follows the tendency of the total flux. Studying Table 1, it can be determined the maximum separator factor of 8.1 is also a high value. Furthermore, selectivity follows the trend of the separator factor.

It can be stated at higher ethanol concentration the separation effectiveness of the organophilic pervaporation membranes are decreased, similar tendency have been already published by Slater et al. [25], Lazarova et al. [27], Vane [34], Chai et al. [35] and Fu et al. [36].

Table 2, Table 3 and Table 4 summarize the estimated values of transport coefficients, activation energies, exponential parameters and minimized objective functions of the two models.

Comparison of the measured and calculated partial fluxes are presented in Fig. 4, Fig. 5 and Fig. 6.

Fig. 4, Fig. 5, Fig. 6 and Table 2, Table 3, Table 4 show that Model II is much more applicable for description of organophilic pervaporation than Model I, because the basic model presumes constant  $\bar{D}_i$ . Many authors have



 $\textbf{Fig. 3} \ Pervaporation \ performance \ as \ a \ function \ of feed \ concentration \ at \ different \ operating \ temperatures \ for \ PERVAP^{TM} \ 4060 \ membrane$ (50°C: **-4**-; 60°C: **-4**-; 70°C: **-**)

Table 2 Estimated parameters and minimized objective functions for ethanol-water mixture in the case of PERVAPTM 4060

PERVAP™ 4060	Mod	del I	Model II		
PERVAP <sup>™</sup> 4000	Water	EtOH	Water	EtOH	
$\bar{D}_i$ [kmol/m <sup>2</sup> h]	0.015	0.076	0.026	0.077	
$E_i$ [kJ/kmol]	31386	33082	31363	33090	
B [-]			-0.73	-0.04	
OF [-]	0.0038	0.1580	0.0001	0.1610	

 $\textbf{Table 3} \ \text{Estimated parameters and minimized objective functions for ethanol-water mixture in the case of PERVAP^{\texttt{TM}}\ 1060$ 

PERVAP™ 1060	Mod	del I	Model II		
PERVAPIM 1000	Water	EtOH	Water	EtOH	
$\bar{D}_i$ [kmol/m <sup>2</sup> h]	0.003	0.045	0.006	0.072	
$E_i$ [kJ/kmol]	62806	33283	62801	35892	
B [-]			-0.77	-10.60	
OF [-]	0.0088	1.1475	0.0020	0.1109	

Table 4 Estimated parameters and minimized objective functions for ethanol-water mixture in the case of CELFA-CMG-OG010

CELEA CMC OCO10	Mod	del I	Model II		
CELFA-CMG-OG010 -	Water	EtOH	Water	EtOH	
$\bar{D}_i$ [kmol/m <sup>2</sup> h]	0.003	0.024	0.006	0.038	
$E_i$ [kJ/kmol]	63017	46412	63019	47534	
B [-]			-0.77	-9.14	
OF [-]	0.0089	0.9359	0.0020	0.2027	

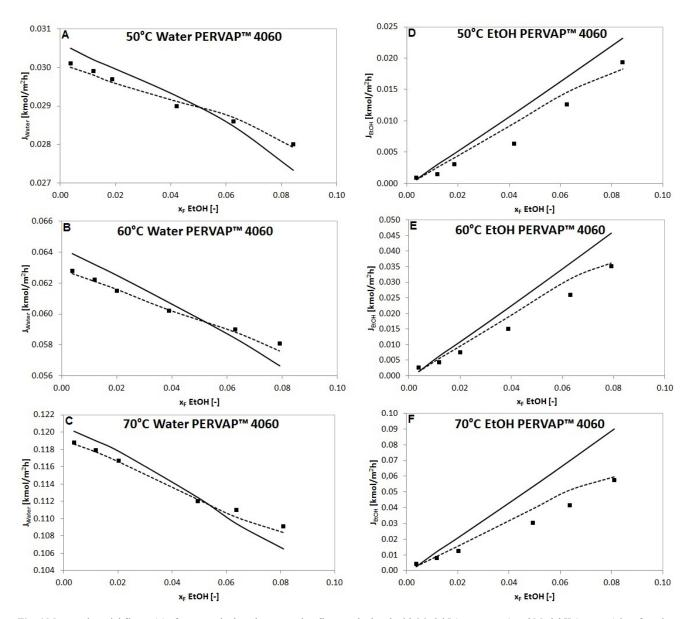


Fig. 4 Measured partial fluxes (a) of water and ethanol compared to fluxes calculated with Model I ( ) and Model II ( ) in a function of feed ethanol content in molar fraction with PERVAP<sup>TM</sup> 4060 organophilic membrane

suggested an exponential relationship between feed concentration and diffusion coefficient [1, 13, 37, 38] and our investigations can be also confirmed that the dependency of  $\bar{D}_i$  between concentration in this organophilic case.

#### **4 Conclusions**

The flux of the investigated Sulzer PERVAP 4060 membrane is found to vary from 0.22 to 4.03 kg/(m²h) over the feed ethanol concentration range of 1.0–20.0 m/m% at 50–70. The highest PSI of 19.3 kg/(m²h) and it is measured with flat sheet, benchmarked PDMS membrane. The separation factor is reached between 5.4 and 8.1. The figures

show that the tendency of separation factor and selectivity are similar, which is in agreement with former researches.

Semi-empirical model is applied, where parameter estimation from laboratory experiments are required to determine the parameters of the pervaporation model. Thereafter, the verification of the determined parameters is carried out by comparing the modelled and measured data. The results of parameter estimation and modelling of the organophilic pervaporation show that the model of Valentinyi et al. [1] (Model II) is able to the modelling of pervaporation and also results in a better fit to the experimental data.

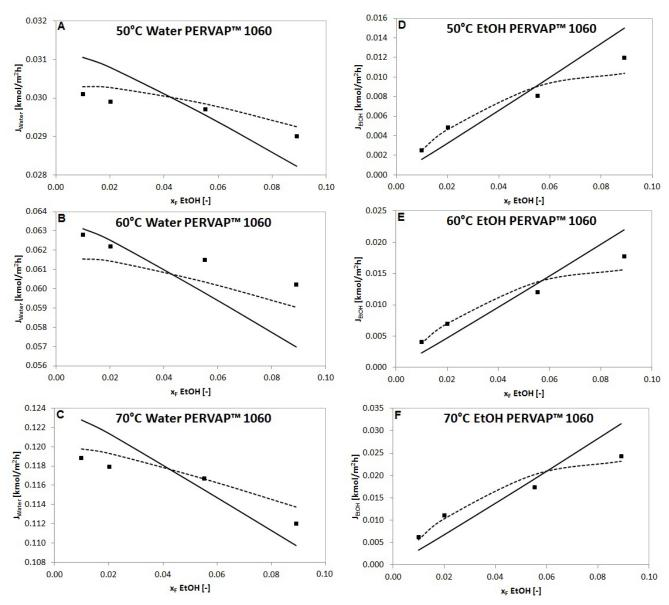


Fig. 5 Measured partial fluxes (a) of water and ethanol compared to fluxes calculated with Model I ( and Model II ( and Model II ( and III) and Model II ( and III) are fraction with PERVAPTM 1060 organophilic membrane

# Acknowledgement

The authors would like to acknowledge the financial support of János Bolyai Research Scholarship of the Hungarian Academy of Sciences and OTKA 112699 project. This research was supported by the European Union and the Hungarian State, co-financed by the European Regional Development Fund in the framework of the GINOP-2.3.4-15-2016-00004 project, aimed to promote the cooperation between the higher education and the industry and the ÚNKP-17-3-I New National Excellence Program of the Ministry of Human Capacities.

## Nomenclature

A Membrane transfer area [m<sup>2</sup>]

B Constant in Model II [-]

 $\overline{D}_i$  Transport coefficient of component i [kmol/(m<sup>2</sup>h)]

F Feed

*i* Component number

*j* Component number

 $J_{total}$  Total flux [kg/(m<sup>2</sup>h)]

 $J_i$  Partial flux [kg/(m<sup>2</sup>h)]

P Permeate

 $p_{i0}$  Pure component vapour pressure [bar]

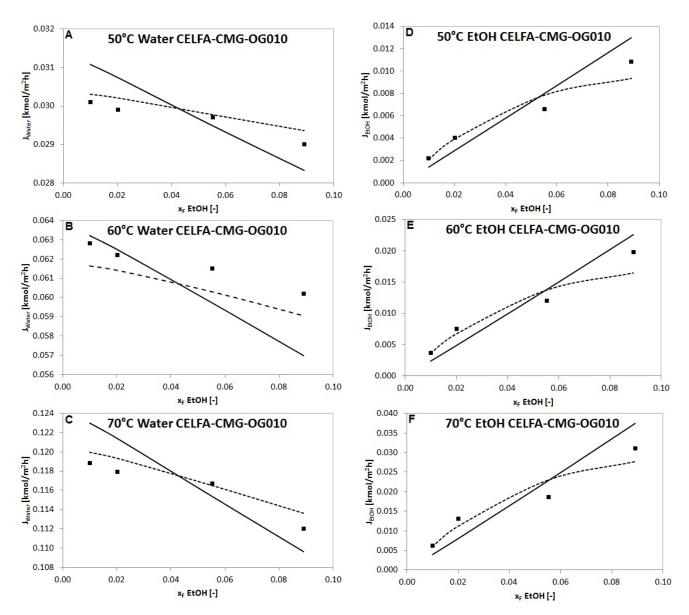


Fig. 6 Measured partial fluxes (**a**) of water and ethanol compared to fluxes calculated with Model I (**b**) and Model II (**c**) in a function of feed ethanol content in molar fraction with CELFA-CMG-OG010 organophilic membrane

$p_{i1}$	Partial pressure of component <i>i</i> on the liquid	Abbrev	riations
	phase membrane side [bar]	CA	Cellulose acetate
$p_{i3}$	Partial pressure of component <i>i</i> on the vapor	copol.	copolymer
	phase membrane side [bar]	EtOH	Ethanol
$p_3$	Pressure on the permeate side [bar]	OF	Objective function
$P_i/\delta$	Permeance of component $i [kg/(m^2hbar)]$	org	organophilic
R	Retentate	PA	Polyamide
S	support	PDMS	Polydimethylsiloxane
t	Time [h]	PS	Phosphatidylserine
T	Temperature [°C]	PSI	Pervaporation Separation Index [kg/(m²h)]
$x_{i1}$	Concentration of component $i$ in the feed [m/m%]	PTFE	Polytetrafluoroethylene
		PV	Pervaporation
		PVDF	Polyvinylidene fluoride

#### VLE Vapor-Liquid Equilibrium

#### **Greek letters**

- Separation factor
- β Selectivity

#### References

- Valentinyi, N., Csefalvay, E., Mizsey, P. "Modelling of pervaporation: Parameter estimation and model development", Chemical Engineering Research and Design, 91(1), pp. 174-183, 2013. https://doi.org/10.1016/j.cherd.2012.07.001
- [2] Farmer, T. J., Mascal, M. "Platform Molecules", In: Clark, J., Deswarte, F. (eds.) Introduction to Chemicals from Biomass, John Wiley & Sons Ltd, 2015, pp. 89-155. https://doi.org/10.1002/9781118714478.ch4
- Havasi, D., Patzay, G., Stelen, G., Tukacs, J. M., Mika, L. T. "Recycling of Sulfuric Acid in the Valorization of Biomass Residues", Periodica Polytechnica Chemical Engineering, 61(4), pp. 283-287, 2017.  $https:/\!/doi.org/10.3311/PPch.11175$
- Serrano-Ruiz, J. C., Luque, R., Campelo, J. M., Romero, A. A. "Continuous-Flow Processes in Heterogeneously Catalyzed Transformations of Biomass Derivatives into Fuels and Chemicals", Challenges, 3(2), pp. 114-132, 2012. https://doi.org/10.3390/challe3020114
- Szabados, E., Jobbagy, A., Toth, A. J., Mizsey, P., Tardy, G., Pulgarin, C., Giannakis, S., Takacs, E., Wojnarovits, L., Mako, M., Trocsanyi, Z., Tungler, A. "Complex Treatment for the Disposal and Utilization of Process Wastewaters of the Pharmaceutical Industry", Periodica Polytechnica Chemical Engineering, 62(1), pp. 76-90, 2018. https://doi.org/10.3311/PPch.10543
- Gallo, J. M. R., Bueno, J. M. C., Schuchardt, U. "Catalytic Transformations of Ethanol for Biorefineries", Journal of the Brazilian Chemical Society, 25(12), pp. 2229-2243, 2014. https://doi.org/10.5935/0103-5053.20140272
- Bozell, J. J., Petersen, G. R. "Technology development for the production of biobased products from biorefinery carbohydrates-the US Department of Energy's "Top 10" revisited", Green Chemistry, 12, pp. 539-554. 2010. https://doi.org/10.1039/B922014C
- Serrano-Ruiz, J. C., Luque, R., Sepulveda-Escribano, A. "Transformations of biomass-derived platform molecules: from high added-value chemicals to fuels via aqueous-phase processing", Chemical Society Reviews, 40, pp. 5266-5281, 2011. https://doi.org/10.1039/C1CS15131B
- Valentinyi, N., Mizsey, P. "Comparison of pervaporation models with simulation of hybrid separation processes", Periodica Polytechnica Chemical Engineering, 58(1), pp. 7-14, 2014. https://doi.org/10.3311/PPch.7120
- [10] Toth, A. J., Gergely, F., Mizsey, P. "Physicochemical treatment of pharmaceutical wastewater: distillation and membrane processes", Periodica Polytechnica Chemical Engineering, 55(2), pp. 59-67, 2011. https://doi.org/10.3311/pp.ch.2011-2.03

- Average activity coefficient of component i  $\overline{\gamma}_i$
- Activity coefficient of component *i* in the feed  $\gamma_{i1}$
- Membrane thickness [μm] δ
- [11] Neel, J. "Introduction to pervaporation", In: Huang, R. Y. M. (ed.) Pervaporation Membrane Separation Processes, Amsterdam, 1991, pp. 1-109.
- [12] Toth, A. J. "Liquid Waste Treatment with Physicochemical Tools for Environmental Protection" PhD Thesis, Budapest University of Technology and Economics, Budapest, 2015. [online] Available at: https://repozitorium.omikk.bme.hu/handle/10890/1465 [Accessed: 01 March 2018]
- [13] Toth, A. J., Andre, A., Haaz, E., Mizsey, P. "New horizon for the membrane separation: Combination of organophilic and hydrophilic pervaporations", Separation and Purification Technology, 156(2), pp. 432-443, 2015. https://doi.org/10.1016/j.seppur.2015.10.032
- Baker, R. W., Wijmans, J. G., Huang, Y. "Permeability, permeance and selectivity: A preferred way of reporting pervaporation performance data", Journal of Membrane Science, 348(1-2), pp. 346-352,
  - https://doi.org/10.1016/j.memsci.2009.11.022
- [15] Guo, W. F., Chung, T. S., Matsuura, T. "Pervaporation study on the dehydration of aqueous butanol solutions: A comparison of flux vs. permeance, separation factor vs. selectivity", Journal of Membrane Science, 245(1-2), pp. 199-210, 2004. https://doi.org/10.1016/j.memsci.2004.07.025
- [16] Zhang, W. D., Sun, W., Yang, J., Ren, Z. Q. "The study on pervaporation behaviors of dilute organic solution through PDMS/PTFE composite membrane", Applied Biochemistry and Biotechnology, 160, pp. 156-167, 2010. https://doi.org/10.1007/s12010-009-8582-3
- [17] Luo, Y., Tan, S., Wang, H., Wu, F., Liu, X., Li, L., Zhang, Z. "PPMS composite membranes for the concentration of organics from aqueous solutions by pervaporation", Chemical Engineering Journal, 137(3), pp. 496-502, 2008. https://doi.org/10.1016/j.cej.2007.05.002
- [18] Shi, E., Huang, W., Xiao, Z., Li, D., Tang, M. "Influence of binding interface between active and support layers in composite PDMS membranes on permeation performance", Journal of Applied Polymer Science, 104(4), pp. 2468-2477, 2007. https://doi.org/10.1002/app.25358
- [19] Li, L., Xiao, Z., Tan, S., Pu, L., Zhang, Z. "Composite PDMS membrane with high flux for the separation of organics from water by pervaporation", Journal of Membrane Science, 243(1-2), pp. 177-187, 2004. https://doi.org/10.1016/j.memsci.2004.06.015
- [20] Zhang, W., Yu, X. J., Yuan, Q. "Ethanol fermentation coupled with complete cell recycle pervaporation system: Dependence of glucose concentration", Biotechnology Techniques, 9(4), pp. 299–304, 1995. https://doi.org/10.1007/BF00151579

- [21] Guo, J., Zhang, G., Wu, W., Ji, S., Qin, Z., Liu, Z. "Dynamically formed inner skin hollow fiber polydimethylsiloxane/polysulfone composite membrane for alcohol permselective pervaporation", Chemical Engineering Journal, 158(3), pp. 558–565, 2010. https://doi.org/10.1016/j.cej.2010.01.053
- [22] Chang, C. L., Chang, M. S. "Preparation of multi-layer silicone/ PVDF composite membranes for pervaporation of ethanol aqueous solutions", Journal of Membrane Science, 238(1-2), pp. 117–122, 2004.
  - https://doi.org/10.1016/j.memsci.2004.03.026
- [23] Mohammadi, T., Aroujalian, A., Bakhshi, A. "Pervaporation of dilute alcoholic mixtures using PDMS membrane", Chemical Engineering Science, 60(7), pp. 1875–1880, 2005. https://doi.org/10.1016/j.ces.2004.11.039
- [24] Naik, P. V., Kerkhofs, S., Martens, J. A., Vankelecom, I. F. J. "PDMS mixed matrix membranes containing hollow silicalite sphere for ethanol / water separation by pervaporation", Journal of Membrane Science, 502, pp. 48–56, 2016. https://doi.org/10.1016/j.memsci.2015.12.028
- [25] Slater, C. S., Hickey, P. J., Juricic, F. P. "Pervaporation of Aqueous Ethanol Mixtures through Poly(Dimethyl Siloxane) Membranes", Separation Science and Technology, 25(9-10), pp. 1063–1077, 1990.
  - https://doi.org/10.1080/01496399008050385
- [26] Kashiwagi, T., Okabe, K., Okita, K. "Separation of ethanol from ethanol/water mixtures by plasma-polymerized membranes from silicone compounds", Journal of Membrane Science, 36, pp. 353– 362, 1988.
  - https://doi.org/10.1016/0376-7388(88)80028-0
- [27] Lazarova, M., Bösch, P., Friedl, A. "POMS Membrane for Selective Separation of Ethanol from Dilute Alcohol-Aqueous Solutions by Pervaporation", Separation Science and Technology, 47(12), pp. 1709–1714, 2012.
  - https://doi.org/10.1080/01496395.2012.658943
- [28] Toth, A. J., Mizsey, P. "Methanol removal from aqueous mixture with organophilic pervaporation: Experiments and modelling", Chemical Engineering Research and Design, 98, pp. 123–135, 2015.
  - https://doi.org/10.1016/j.cherd.2015.04.031
- [29] Toth, A. J., Haaz, E., Nagy, T., Tari, R., Tarjani, A. J., Fozer, D., Szanyi, A., Koczka, K., Racz, L., Ugro, G., Mizsey, P. "Evaluation of the accuracy of modelling the separation of highly non-ideal mixtures: extractive heterogeneous-azeotropic distillation", Computer Aided Chemical Engineering, 40, pp. 241–246, 2017. https://doi.org/10.1016/B978-0-444-63965-3.50042-8

- [30] Rautenbach, R., Herion, C., Meyer-Blumentoth, U. "Pervaporation membrane separation processes", In: Huang R. Y. M. (ed.) Membrane Science and Technology Series, Elsevier, Vol. 1, 1990, pp. 181–191.
- [31] Mizsey, P., Koczka, K., Deak, A., Fonyo, Z. "Simulation of pervaporation using the "solution-diffusion" model", Hungarian Journal of Chemistry, 60(7), pp. 239–242, 2005.
- [32] Molina, J. M., Vatai, G., Bekassy-Molnar, E. "Comparison of pervaporation of different alcohols from water on CMG-OM-010 and 1060-SULZER membranes", Desalination, 149(1-3), pp. 89–94, 2002.
  - https://doi.org/10.1016/S0011-9164(02)00737-3
- [33] Molina, J. M. "Industrial wastewater treatment by membrane filtration and separation", PhD Thesis, Budapest University of Economic Sciences and Public Administration, Budapest, 2003. [online] Available at: http://phd.lib.uni-corvinus.hu/474/1/de\_1614. pdf [Accessed: 01 March 2018]
- [34] Vane, L. M. "A review of pervaporation for product recovery from biomass fermentation processes", Journal of Chemical Technology & Biotechnology, 80(6), pp. 603–629, 2005. https://doi.org/10.1002/jctb.1265
- [35] Chai, L., Li, H., Zheng, X., Wang, J., Yang, J., Lu, J., Yin, D., Zhang, Y. "Pervaporation separation of ethanol–water mixtures through B-ZSM-11 zeolite membranes on macroporous supports", Journal of Membrane Science, 491, pp. 168–175, 2015. https://doi.org/10.1016/j.memsci.2015.01.054
- [36] Fu, Y. J., Lai, C. L., Chen, J. T., Liu, C. T., Huang, S. H., Hung, W. S., Hu, C. C., Lee, K. R. "Hydrophobic composite membranes for separating of water–alcohol mixture by pervaporation at high temperature", Chemical Engineering Science, 111, pp. 203–210, 2014. https://doi.org/10.1016/j.ces.2014.02.010
- [37] Shelden, R. A., Thompson, E. V. "Dependence of diffusive permeation rates and selectivities on upstream and downstream pressures: IV. Computer simulation of nonideal systems", Journal of Membrane Science, 19(1), pp. 39–49. 1984. https://doi.org/10.1016/S0376-7388(00)81379-4
- [38] Bird, R. B., Stewart, W. E., Lightfoot, E. N., Klingenberg, D. J. "Introductory Transport Phenomena". Wiley, 2015. [online] Available at: https://www.wiley.com/en-us/ Introductory+Transport+Phenomena-p-9781118775523 [Accessed: 01 March 2018]